



# **Wharf House**

Waterside, Dickens Heath, B90 1UE

A Beautifully Presented First Floor Apartmen

• Three Good Size Bedrooms

Open Plan Contemporary Kitchen

• Spacious Lounge Diner with Dual Aspect Views

£340,000

EPC Ratina - 83

Current Council Tax Band - E






# **Property Description**

Dickens Heath village offers a contemporary life style with a superb range of family homes and apartments, restaurants, offices, shops, medical surgeries as well as a local library, village hall and village green to provide that community lifestyle. Set within easy access to the M42 and train stations the village is ideal for families and commuters.

# **Private Entrance Hall**

Being entered via secure intercom system with spot lights to ceiling, storage cupboard, wood effect flooring, radiator and doors leading off to







# **Spacious Lounge Diner**

22' 11" x 14' 8" (6.99m x 4.47m) With feature double glazed windows to the front and side elevations, wood effect flooring, spot lights to ceiling, radiator and being open plan to

# **Contemporary Kitchen**

15' 5" x 6' 9" (4.7m x 2.06m) Being fitted with a range of high gloss wall, drawer and base units incorporating wine wrack with complementary work surfaces and matching upstands, sink and drainer unit with mixer tap, feature splashbacks, induction hob with extractor over, inset eye-level oven, integrated fridge freezer, dishwasher and washer dryer, radiator, spot lights to ceiling and wood effect flooring

# **Bedroom One**


10' 1" x 14' 4" (3.07m x 4.37m) With two large double glazed windows, fitted wardrobes with mirrored sliding doors, ceiling light points, radiator and door leading into

### **En-Suite Shower Room**

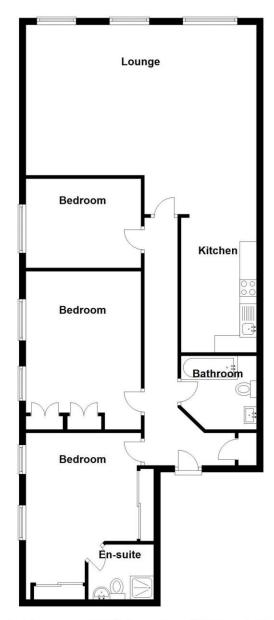
Being fitted with a modern three piece suite comprising of; over-sized walk-in shower with thermostatic rainfall shower and additional shower attachment, low flush WC and vanity wash hand basin with storage drawers below with complementary tiling and aqua-panelling to walls, ladder style radiator and spot lights to ceiling

## **Bedroom Two**

14' 0" x 11' 6" (4.27m x 3.51m) With spot lights to ceiling, radiator, two large double glazed windows and triple fitted wardrobes



#### First Floor



Total area: approx. 105.0 sq. metres (1130.6 sq. feet)

### **Bedroom Three**

11' 6" x 8' 5" (3.51m x 2.57m) With double glazed window, ceiling light point and radiator

### **Bathroom**

Being fitted with a three piece white suite comprising; panelled bath with thermostatic shower over and glazed screen, low flush WC and vanity wash hand basin, with tiling and aqua-panelling to walls, shaver socket, ladder style radiator and spot lights to ceiling

# **Parking**

Having one secure underground allocated parking space

### **Tenure**

We are advised by the vendor that the property is leasehold with approx. 978 years remaining on the lease, a service charge of approx. £2,800 per annum and a ground rent of approx. £200 per annum but are awaiting confirmation from the vendors solicitor. We would strongly advise all interested parties to obtain verification through their own solicitor or legal representative. EPC supplied by Vendor

Score	Energy rating	Current	Potentia
92+	A		
81-91	В	83  B	83  B
69-80	С	122.00	
55-68	D		
39-54	E		
21-38	F		
1-20	G		