



Beoley Court

Icknield Street, Beoley, B98 9AL

- A Spacious Country Cottage with Original Features
- Stunning Landscaped Gardens
- Lounge With Feature Fireplace
- Master Suite With Walk-In Wardrobe & En-Suite
- Garage & Off Road Parking


Offers Over £585,000

EPC Rating - /4

Current Council Tax Band - F







Property Description

Forge Cottage is an ideal home for those seeking a harmonious balance between historical charm and modern convenience. It offers a unique living experience with its spacious interiors, beautiful gardens, and excellent location. Whether you are looking for a family home or a retreat from the city this property is a must.

Welcoming Entrance Hall

5' 6" x 15' 1" (1.68m x 4.6m) An open plan hallway opening into the main dining area with the original structural beams, panelled glass feature window and reception lighting.


Dining Room

12' 7" x 15' 1" (3.84m x 4.6m) Located on arrival into the property offering a large, light & airy open space with overhead lighting and ample room for a large family dining table.











Lounge

20' 6" x 15' 1" (6.25m x 4.6m) A cozy lounge with quality engineered wooden flooring is located at the rear of the property and features an exposed wooden beam adding a rustic touch that highlights the room's traditional architecture. A central feature of the room is a brick fireplace which serves as a focal point and provides warmth and a cozy ambiance.

Conservatory

7' 7" x 15' 1" (2.31m x 4.6m) With double glazed windows, polycarbonate roof and double glazed French doors leading out to the rear garden this offers additional space which could be used as a home office or as intended as a conservatory.

Kitchen

12' 0" x 9' 10" (3.66m x 3m) This country cottage style kitchen is fitted with a range cream shaker style wooden wall and base units with complementary quartz work surfaces and tiled upstand, ceramic tiled flooring, sink and drainer unit with mixer tap, four ring gas hob with extractor hood, double oven, integrated dishwasher, microwave, spot lights to ceiling and double glazed window to the front of the property.

Utility Room

5' 10" x 4' 10" (1.78m x 1.47m) Fitted with wall and base units, work surface and space and plumbing for washing machine and tumble dryer.

WC

5' 10" x 4' 11" (1.78m x 1.5m) With low flush WC, pedestal wash hand basin and obscure double glazed window.

Accommodation on the First Floor

Landing

 $17' \ 11'' \ x \ 5' \ 10'' \ (5.46 m \ x \ 1.78 m)$ With ceiling light point, large double glazed velux window, loft hatch and doors leading off to

Bedroom One

20' 6" x 15' 1" (6.25m x 4.6m) With double glazed window to rear elevation, a range of fitted furniture, ceiling light point and door leading into







Total scanned area: 1808 sq. ft

En-Suite Shower Room

6' 9" x 6' 11" (2.06m x 2.11m) Being fitted with a three piece white suite comprising of; corner shower cubicle, low flush WC and pedestal wash hand basin.

Walk In Wardrobe

6' 9" x 4' 2" (2.06m x 1.27m) An additional walk in wardrobe located with access from the landing.

Bedroom Two

12' 3" x 15' 1" (3.73m x 4.6m) With double glazed Velux windows, radiator, ceiling light point and fitted wardrobes.

Bedroom Three

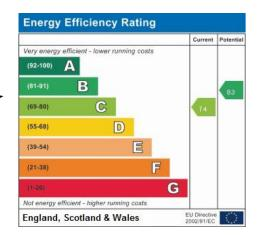
11' 0" x 8' 10" (3.35m x 2.69m) With double glazed Velux windows, radiator, ceiling light point and fitted wardrobes.

Family Bathroom

6' 6" x 6' 11" (1.98m x 2.11m) Fitted with a three piece white suite comprising; panelled bath with thermostatic shower over and glazed screen, low flush WC and vanity wash hand basin, fully tiled, wooden style flooring and obscure double glazed velux window.

Tenure

We are advised by the vendor that the property is freehold with a service charge of approx. £1,200 per annum, but are awaiting confirmation from the vendor's solicitor. We would advise all interested parties to obtain verification through their own solicitor or legal representative. EPC supplied by vendor. Current council tax band - F



316 Stratford Road Shirley Solihull West Midlands www.smart-homes.co.uk shirley@smart-homes.co.ul 0121 744 4144 Agents Note: Whilst every care has been taken to prepare these particulars, they are for guidance purposes only. We believe all information to be correct from the day of marketing however, we advise and recommend that your conveyancer and or surveyor verifies all information supplied. All measurements are approximate are for general guidance purposes only and whilst every care has been taken to ensure their accuracy, they should not be relied upon and notential buyers are advised to recheck the measurements.